Annual Testing Report Spring 2024

Board of Education Presentation
October 16, 2024
Mr. Richard Freedman, Interim Superintendent/Principal
Mrs. Victoria Hickey, Vice Principal

Participation Rates for Spring 2024

NJSLA ELA

NJSLA Science

NJSLA Math



How Does the NJDOE assess student performance?

NJSLA DLM ACCESS

NJSLA

NJ Student Learning Assessment

Assess the development of students' standing in correspondence to level of academic standards.

DLM (Dynamic Learning Maps) Alternate assessment for students with the most significant intellectual disabilities in ELA, Math, & Science

No scores to report

n < 10

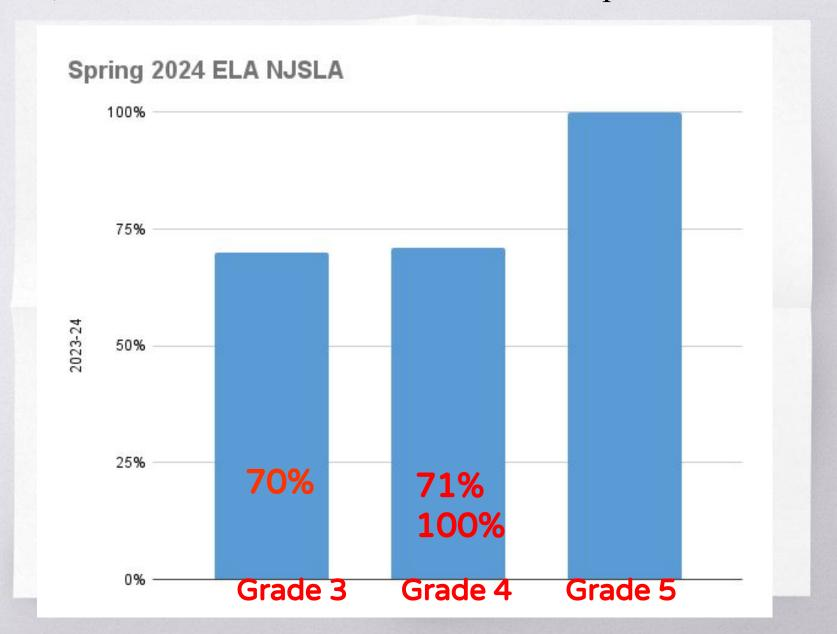
ACCESS

A secure large-scale English language proficiency who have been identified as English language learners (ELLs)

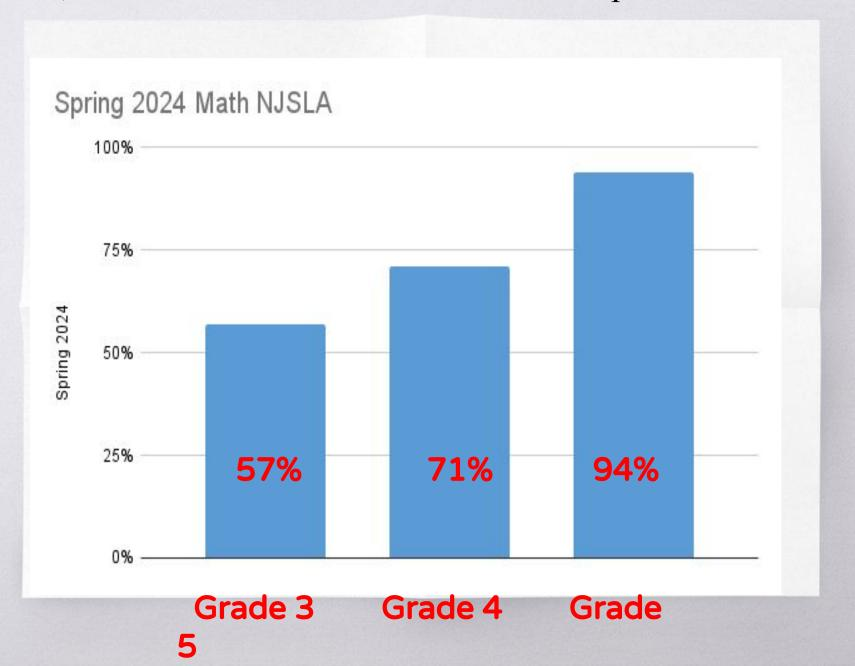
No Scores to Report n < 10

How did Wandell Students Perform Overall on the 2024 NJSLA?

In 2024, What % of Students Met/Exceeded Expectations in ELA?

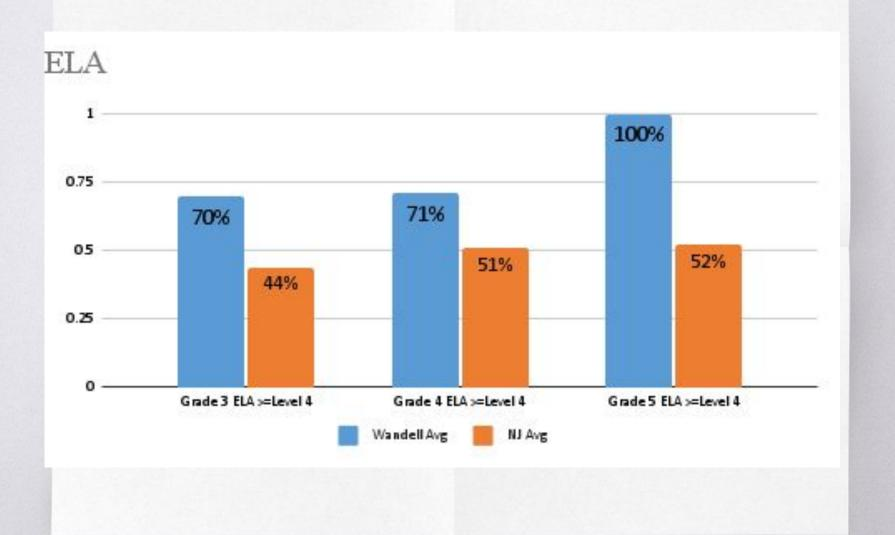


In 2024, What % of Students Met/Exceeded Expectations in Math

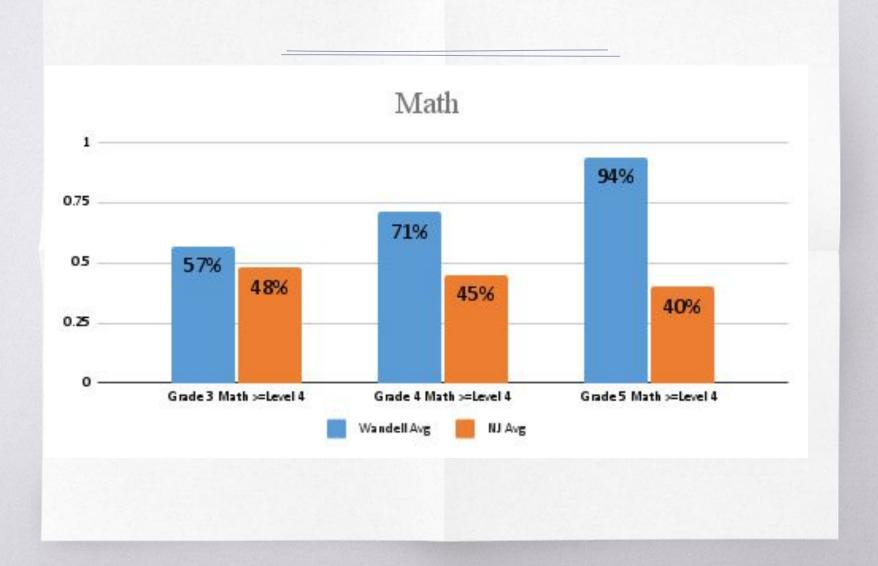


How did Wandell's Performance Compare to NJ Students on the Spring 2024 NJSLA?

In 2024, how did Wandell's Average Score Compare to NJ Average Scores in ELA?

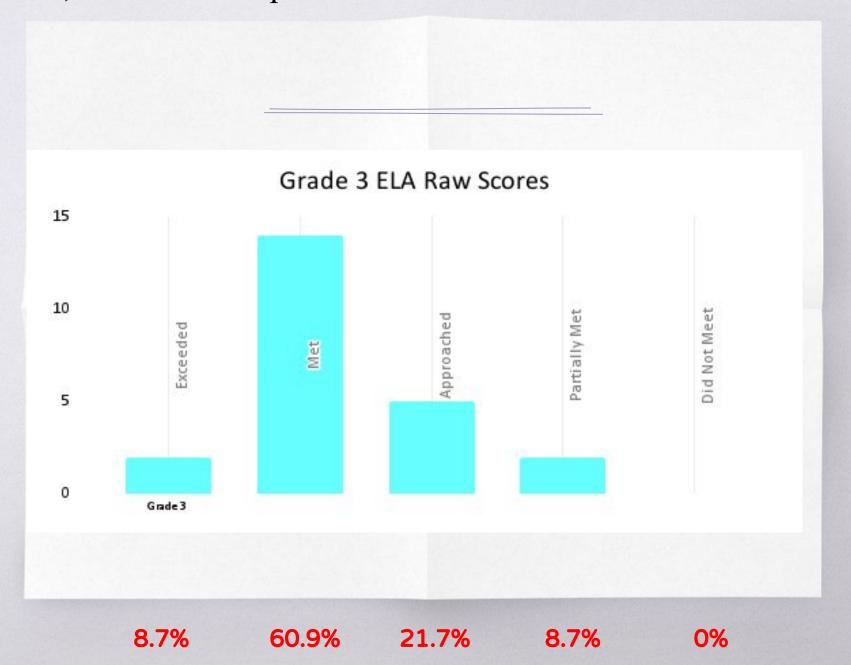


In 2024, how did Wandell's Average Score Compare to NJ Average Scores in Math?



What is the breakdown of students' performance levels?

In 2024, what was the performance breakdown in Grade 3 ELA?



In 2024, what was the performance breakdown in Grade 4 ELA?



29%

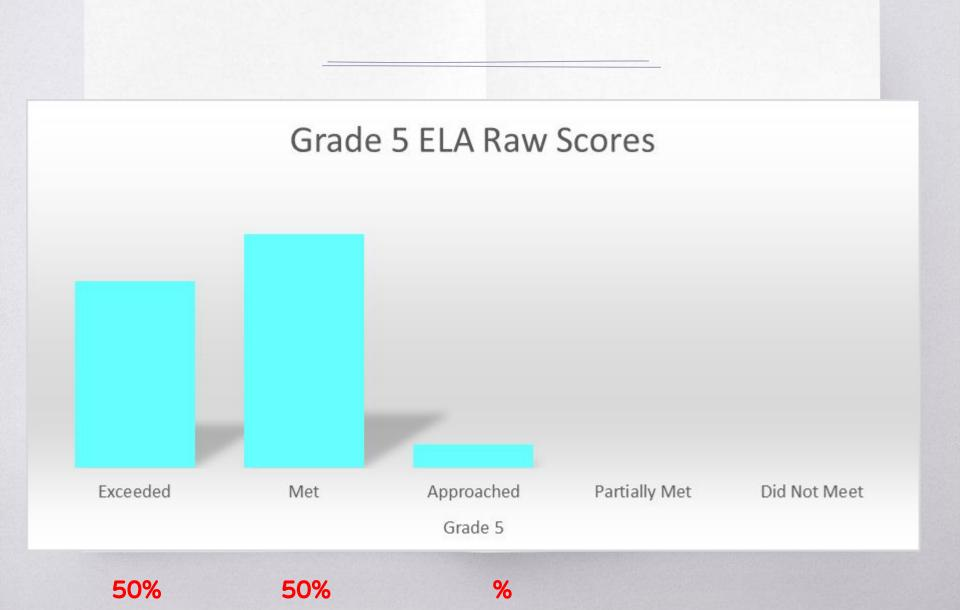
0%

0%

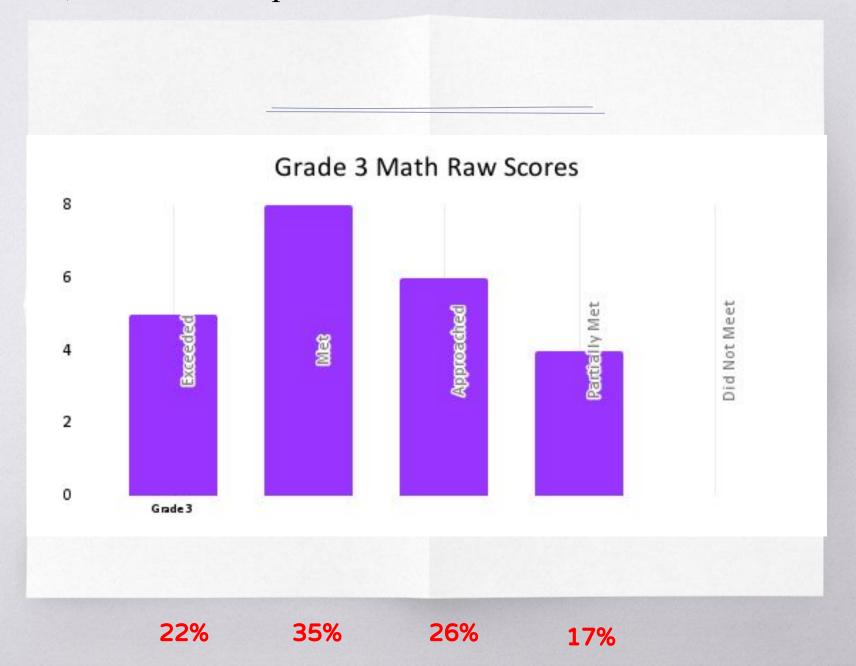
50%

21%

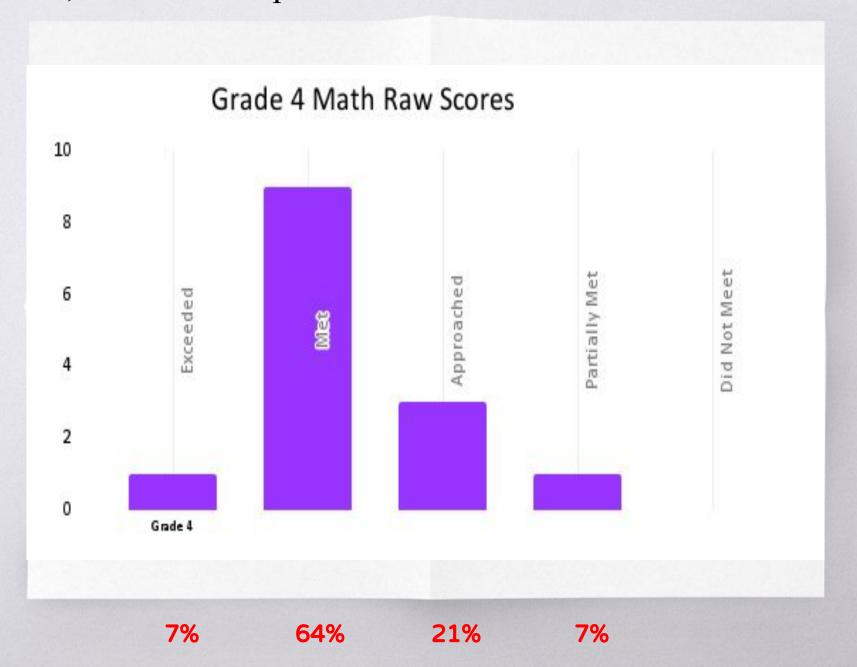
In 2024 what was the performance breakdown in Grade 5 ELA?



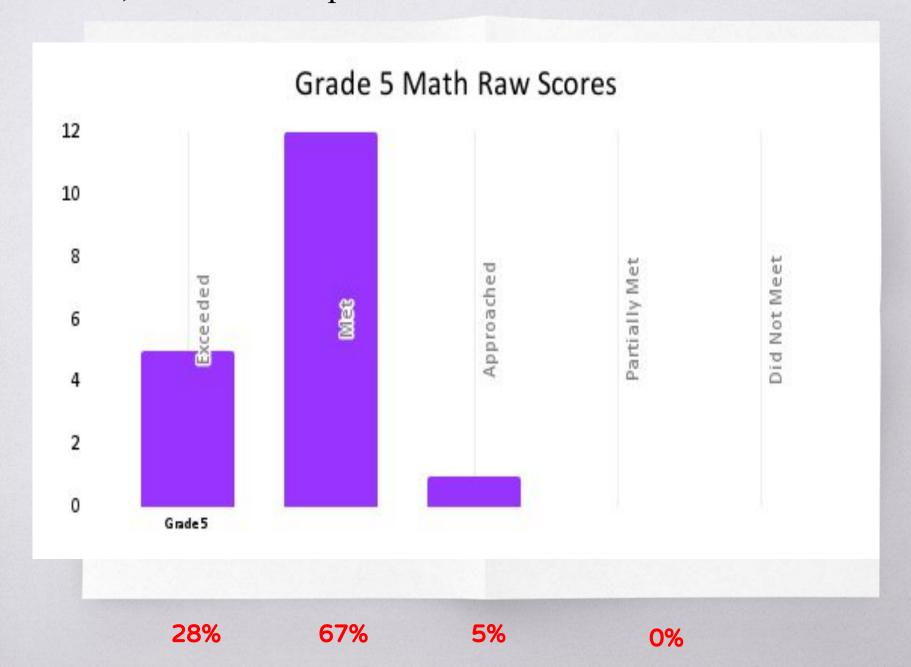
In 2024, what was the performance breakdown in Grade 3 Math?



In 2024, what was the performance breakdown in Grade 4 Math?

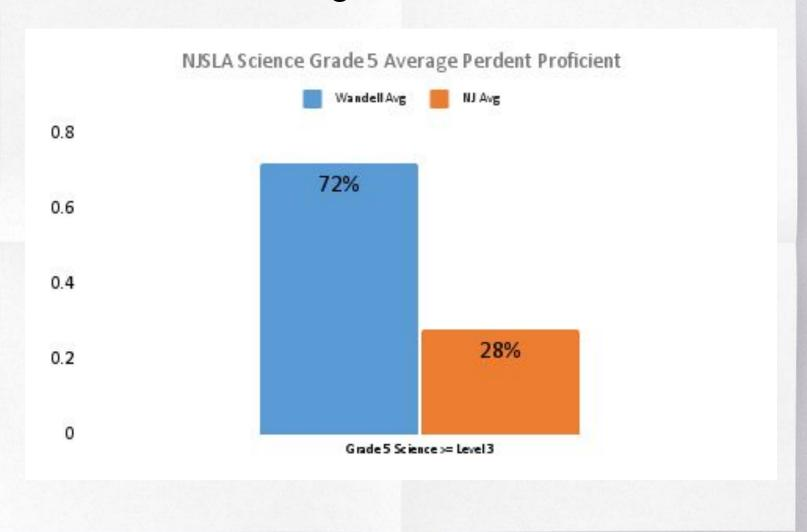


In 2024, what was the performance breakdown in Grade 5 Math?

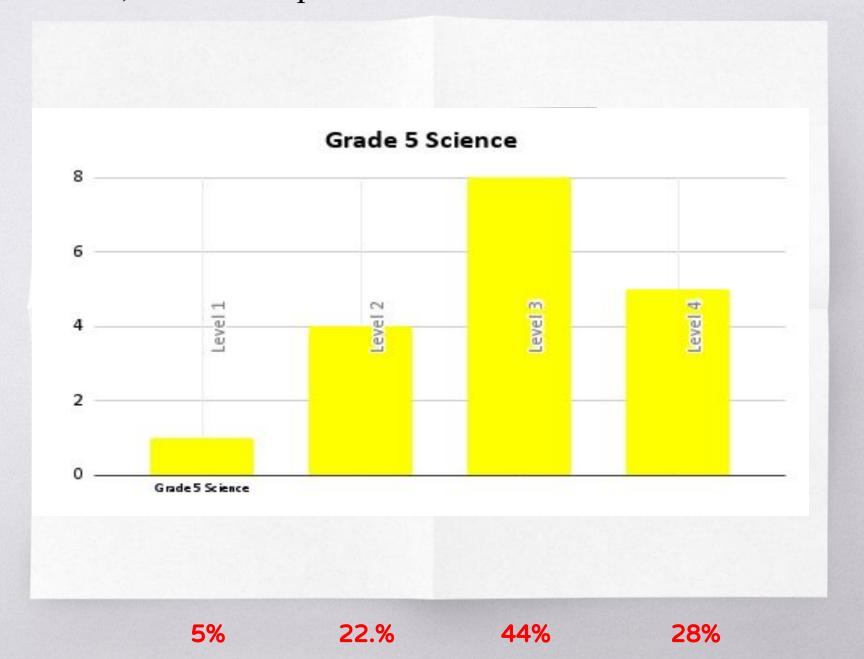


How did Wandell Grade 5 Perform in Spring 2024 NJSLA Science?

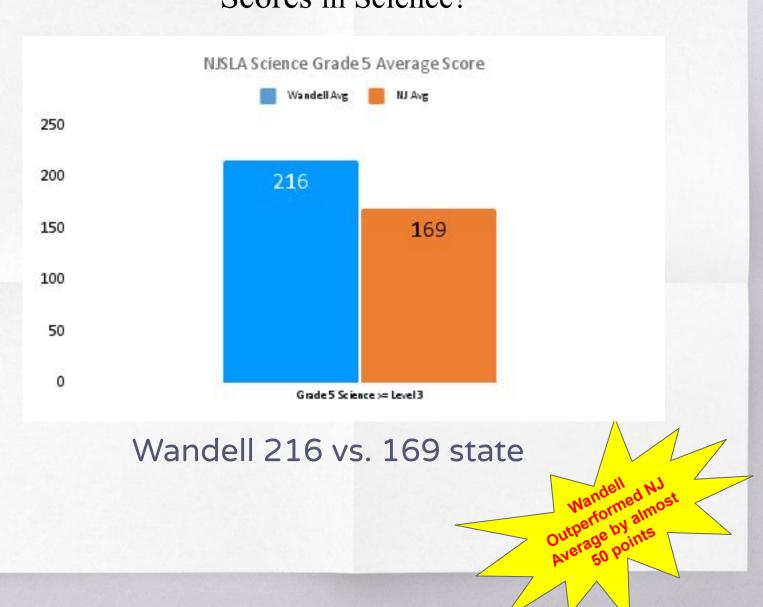
In 2024, how did Wandell % Performance Compare to NJ Average Scores in Science?



In 2024, what is the performance breakdown in Science?



In 2024, how did Wandell's Average Score Compare to NJ Average Scores in Science?



How did our subgroups perform?

- NJSLA ELA
- NJSLA Math
- NJSLA Science

NJDOE Defines Subgroups As:

English Language Learners Economically Disadvantaged Students with Disabilities Racial & Ethnic Groups American Indian or Alaska Native Asian/Native Hawaiian/Other Pacific Islander Black or African American Hispanic/Latino White Two or more races

NJDOE requires n-size:

At least 10 students = NJSLA ELA

At least 10 students = NJSLA Math

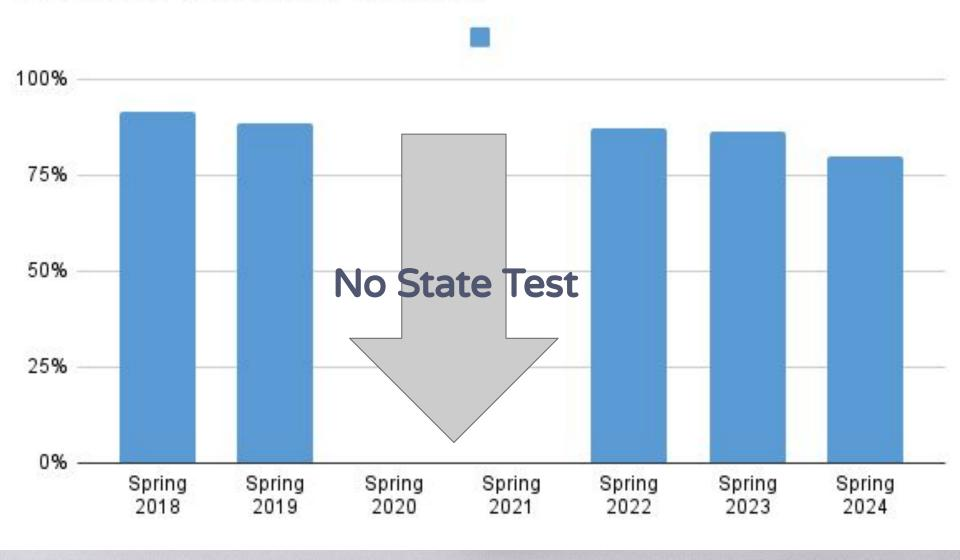
At least 10 students = NJSLA Science

At least 10 students or greater for Public Reporting

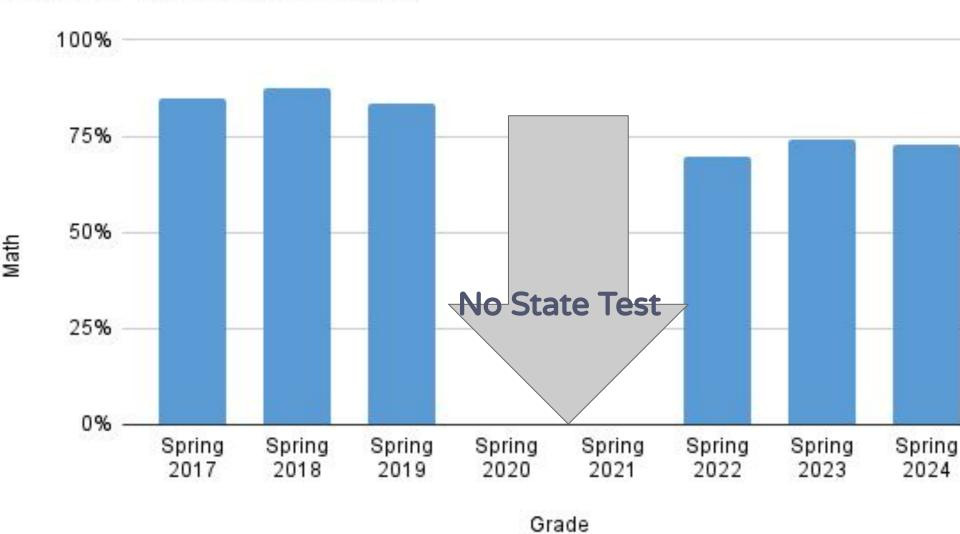
That requirement prevents small districts from reporting subgroup data because it is too identifiable to individual students

Trends in Consecutive Data

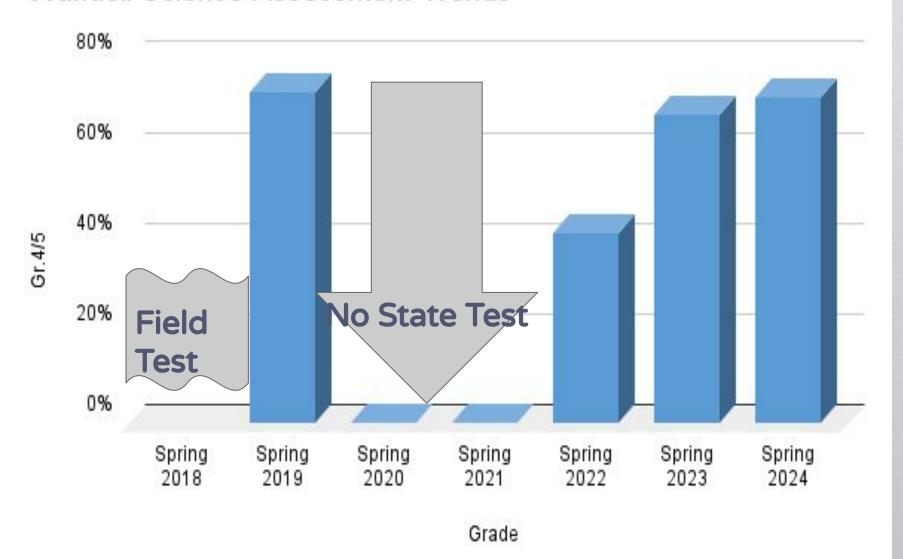
WANDELL ELA DATA TRENDS



Wandell Math Data Trends



Wandell Science Assessment Trends



What strategies/actions will we implement to address needs/challenges?

2024-25 Actions

- Continued Departmentalization of Grade 4 & 5 (ELA, Math and Science)
- Increased support in Grade 5 Math for all students with additional staff
- Continued PD in Conquer Math for all teachers including this year including Special Education teachers
- Continued use of iReady Universal Assessment Additional PD for all staff members in September 2024 to increase effectiveness
- Articulation for staff to increase vertical discussion and lesson development - includes weekly curriculum and data review with colleagues and administration
- Science Specialist as part of the state articulation committee for NJSLA question formation - new science program Elevate Science
- Maximizing staff scheduling opportunities for year long NJSLA instruction in Math and ELA - with simulated lessons using instructional software, Lumos and released NJDOE exemplars

2024-25 Actions

- Curriculum updates in alignment to new State Standards
 ELA and Math
- Piloting new math program with 2nd grade
- Curriculum writing/unit opportunities with Ramsey and neighboring districts to build capacity including special education staff
- Orton Training for all staff including Morphology here this year
- Additional Enrichment Opportunities with Imagineers, Entrepreneur (Treps) and Drama, Wandell TV Station, Broadcasts
- Increased Gifted and Talented competitions and participation
- Increase RTI/EIS sections for all grades in ELA/Math
- Continuous Student Profile Data Analysis to Monitor Student Performance including Benchmark and Diagnostic Adaptive Assessments (IXL) - in ELA, Math & Science

Thank you! Contact Information

Mr. Richard Freedman Interim Superintendent/Principal 201-327-0727, x207

rfreedman@wandellschool.org

Mrs. Victoria Hickey, Vice Principal 201-327-0727, x215

vhickey@wandellschool.org